# **Council of Trustees**

# **Quarterly Meeting**

October 5, 2022



#### COMMONWEALTH UNIVERSITY OF PA

# **Call to Order**

# **Pledge of Allegiance**

# **Roll Call**

## **Public Comment Period**

## **By Phone: \*9 Raise Hand**

# **Approval of Minutes**

# **Emeritus Recipients**

# **Faculty Emeritus**

Bloomsburg

# **Dr. Christopher Armstrong**

## Department of Sociology, Social Work and Criminal Justice



## **Dr. Jeffrey Davis**

## **Department of History**



## **Dr. Christopher Donahue**

## **Department of Languages & Cultures**




## Dr. Michael Hickey

## **Department of History**



## Dr. William Hudon

## **Department of History**



## **Dr. Cheryl Jackson**

## **Department of Nursing**



## Dr. Douglas Karsner

### **Department of History**

# **Dr. Thomas Klinger**

### **Department of Biological and Allied Health Sciences**



## **Dr. Kurt Smith**

## **Department of Philosophy**



## Dr. Luke Springman

## Department of Languages & Cultures



# **Faculty Emeritus**

# Lock Haven

## Dr. Ramona Broomer

### **Department of Visual & Performing Arts**

## **Dr. Fay Cook**

### **Department of Health Sciences**



## **Dr. Shonah Hunter**

## **Department of Biology**

# **Dr. Cheryl Newburg**

## **Department of Psychology**



# **President's Report**

Council of Trustees Quarterly Meeting October 5, 2022



#### COMMONWEALTH UNIVERSITY OF PA

#### As of July 1, 2022 Bloomsburg, Lock Haven, and Mansfield universities became Commonwealth University of PA

- Integration of universities took the work of nearly 1,000 individuals over 18 months.
- Single Leadership Team
- Expanded Academic Program Offerings



#### Agreement signed with Central Columbia School District

• Agreement guarantees admission, eligibility for merit-based scholarships, and oncampus housing at any of its locations



# Transfer agreements signed with community colleges

- Agreement guarantees transfer admission for students at Northern Pennsylvania Regional College and Reading Area Community College
- Qualifying students will be eligible for scholarships based on credits earned and GPA



### Pennsylvania Liquor Control Board Awards Grant to CU Campuses to Curb Underage Drinking

- Each campus will receive \$40,000 from Pennsylvania Liquor Control Board to help curb underage drinking
- Grant money will be used to fund trainings, outreach, presentations, and other resources


#### Bloomsburg Police Departments and the Town of Bloomsburg Awarded Grant for Training Program

 The Bloomsburg University Police Department partnered with the Town of Bloomsburg Police Department to implement ICAT training for all officers with \$33,000 grant



#### Bloomsburg Nursing Department Earned CCNE Reaccreditation

 Reaccreditation for Bachelor of Science, Master of Science, and Doctor of Nursing Practice programs for 10 years ending June 30, 2032.



#### TRIO Upward Bound Program Renewed by U.S. Department of Education

 Program will receive at least \$2.44 million in federal funds to continue preparing low income and potential first-generation college students from 8 area high schools to successfully enroll in and complete postsecondary degree programs.



#### Mansfield Holds Convocation to Kickoff 2022-23 Academic Year

- Convocation was held Friday, August 19 in Straughn Auditorium on the Mansfield campus.
- Dr. Brad Lint from the Department of English served as Grand Marshal and master of ceremonies
- Faculty speaker Dr. Peggy Dettwiler, director of choral activities spoke to the theme of "Look to this Day."



### Mansfield Music Professors Perform in Vienna Austria

 Drs. Alissa Rose and Christine Moulton performed in the 10<sup>th</sup> International Congress of Voice Teachers at the University of Music and Performing Arts, Vienna.



#### Mansfield Receives \$25,000 Donation from PSECU


• Donation geared to student scholarships, campus programs, and financial literacy education.



# **Student Success**

### Mansfield Cell and Molecular Biology Major Receives NASA-PA Space Grant

• Senior Lauren Griffith, a cell and molecular biology major, is one of the 2022 recipients of the NASA Pennsylvania Space Grant, and plans to use the funds to continue her research on pancreatic cancer.



# **Student Success**

#### Nurse Anesthesia Graduates Achieve 100% First-time Pass Rate

 Bloomsburg's nurse anesthesia program's Class of 2022 achieved perfect scores on its national certification exam for the second time.



#### Mansfield Students Finish Second in National Banking Competition

- 5 Mansfield students finished as runner up in the 2022 CSBS Community Bank Case Study Competition.
- Each member of the team will receive a \$500 scholarship and have their work published in the CSBS Journal of Community Bank Studies



#### Mansfield Concert Choir Completes 9<sup>th</sup> European Tour

• 42 university student singers, and directors Peggy Dettwiler and Sheryl Monkelien traveled through Spain and France in May.



#### Mansfield Music Students Provide Back-up Vocals at Josh Groban Concert

- 20 Mansfield music students provided back-up vocals at the concert in Bethel, New York in July.
- Students provided vocals for 6 songs, including Groban's signature song *You Raise Me Up.*



#### Lock Haven Sports Management Students Work at Kentucky Derby

• Four sports management students worked at the Kentucky Derby with Quint Events in the Homestretch Club



## **Thank you!**

## Fall 2022 Enrollment Update

## Fall 2022 Enrollment – Bloomsburg

|                          | Fall 2022<br>CPP Goal | Fall 2021<br>Actual | Fall 2022<br>Actual | One Year<br>Change | % Change |
|--------------------------|-----------------------|---------------------|---------------------|--------------------|----------|
| First Time Full Time     | 1785                  | 1390                | 1403                | +13                | +1%      |
| New Transfer             | 350                   | 295                 | 278                 | -17                | -6%      |
| New Graduate             | 250                   | 234                 | 249                 | +15                | +6%      |
| New Other                | 325                   | 484                 | 611                 | +127               | +26%     |
| Total New Students       | 2710                  | 2403                | 2541                | +138               | +6%      |
| Total Returning Students | 5338                  | 5342                | 4899                | -443               | -8%      |
| Grand Total              | 8048                  | 7745                | 7440                | -305               | -4%      |

## Fall 2022 Enrollment – Lock Haven (including Clearfield)

|                          | Fall 2022<br>CPP Goal | Fall 2021<br>Actual | Fall 2022<br>Actual | One Year<br>Change | % Change |
|--------------------------|-----------------------|---------------------|---------------------|--------------------|----------|
| First Time Full Time     | 600                   | 516                 | 469                 | -47                | -9%      |
| New Transfer             | 135                   | 127                 | 107                 | -20                | -16%     |
| New Graduate             | 185                   | 175                 | 141                 | -34                | -19%     |
| New Other                | 100                   | 89                  | 249                 | +160               | +180%    |
| Total New Students       | 1020                  | 907                 | 966                 | +59                | +7%      |
| Total Returning Students | 1838                  | 2013                | 1894                | -119               | -6%      |
| Grand Total              | 2858                  | 2920                | 2860                | -62                | -2%      |

## Fall 2022 Enrollment – Mansfield

|                          | Fall 2022<br>CPP Goal | Fall 2021<br>Actual | Fall 2022<br>Actual | One Year<br>Change | % Change |
|--------------------------|-----------------------|---------------------|---------------------|--------------------|----------|
| First Time Full Time     | 400                   | 374                 | 283                 | -91                | -24%     |
| New Transfer             | 90                    | 85                  | 82                  | -3                 | -4%      |
| New Graduate             | 5                     | 4                   | 5                   | +1                 | +25      |
| New Other                | 200                   | 258                 | 320                 | +62                | +24%     |
| Total New Students       | 695                   | 721                 | 690                 | -31                | -4%      |
| Total Returning Students | 1116                  | 1082                | 1103                | +21                | +2%      |
| Grand Total              | 1811                  | 1803                | 1793                | -10                | -1%      |

### **Retention – All Students**

|            | 2 <sup>nd</sup> Year Actual |             | 3 <sup>rd</sup> Year Actual |             |
|------------|-----------------------------|-------------|-----------------------------|-------------|
|            | 2020 Cohort                 | 2021 Cohort | 2019 Cohort                 | 2020 Cohort |
| Bloomsburg | 75.3%                       | 76.4%       | 66.4%                       | 64.8%       |
| Lock Haven | 69.4%                       | 69.2%       | 60.8%                       | 58.6%       |
| Mansfield  | 70.5%                       | 66.3%       | 59.4%                       | 58.7%       |
| Total      | 73.3%                       | 73.3%       | 64.5%                       | 62.5%       |

## **Retention – URM Students**

|            | 2nd Yea     | r Actual    | 3 <sup>rd</sup> Year Actual |             |  |
|------------|-------------|-------------|-----------------------------|-------------|--|
|            | 2020 Cohort | 2021 Cohort | 2019 Cohort                 | 2020 Cohort |  |
| Bloomsburg | 65.6%       | 65.3%       | 53.9%                       | 49.5%       |  |
| Lock Haven | 58.2%       | 53.8%       | 38.7%                       | 48.1%       |  |
| Mansfield  | 53.8%       | 50.8%       | 43.3%                       | 38.5%       |  |
| Total      | 62.8%       | 61.0%       | 49.6%                       | 47.9%       |  |

### **Graduation Rates – All Students**

|            | 4 Year      |             | 6 Year      |             |
|------------|-------------|-------------|-------------|-------------|
|            | 2016 Cohort | 2017 Cohort | 2014 Cohort | 2015 Cohort |
| Bloomsburg | 40.1%       | 43.6%       | 57.5%       | 59.4%       |
| Lock Haven | 39.7%       | 34.2%       | 50.6%       | 54.1%       |
| Mansfield  | 44.0%       | 43.5%       | 56.8%       | 54.6%       |
| Total      | 40.4%       | 41.2%       | 55.7%       | 57.6%       |

### **Graduation Rates – URM Students**

|            | 4 Y         | ear         | 6 Year      |             |  |
|------------|-------------|-------------|-------------|-------------|--|
|            | 2016 Cohort | 2017 Cohort | 2016 Cohort | 2017 Cohort |  |
| Bloomsburg | 19.8%       | 26.0%       | 39.0%       | 41.4%       |  |
| Lock Haven | 16.9%       | 16.2%       | 26.1%       | 36.4%       |  |
| Mansfield  | 19.6%       | 14.6%       | 25.0%       | 25.0%       |  |
| Total      | 19.0%       | 22.7%       | 36.2%       | 39.4%       |  |

## **Introduction of New Faces**

## **Dr. Leo-Felix Jurado**

#### Dean, College of Health Professions



### Dr. Ann E. Larson

#### Dean, College of Education and Human Studies



## Dr. Angela Boswell

#### Associate Dean, College of Arts, Social Sciences & Humanities



### **Dr. David DeVallance**

### Associate Dean, College of Science and Technology



## **New Faculty**

Daniel David, Nursing

Kali Fedor, Exceptionality Programs

Jayme Hile, Nursing

Amy Luzier-Barrett, Nursing

Kristin Maguire, Athletics

Allison Maloney, Nursing

Emily Powell Hodges, Student Support Services

Kellie Pytel, Counseling & Educational Leadership

## **Student Spotlight**

## Sabina Bower

#### **Business Administration major,** CGA President



## FY 2022-23 Budget Approval

#### Board of Governors' Budget Request Summary Commonwealth University of Pennsylvania

#### EDUCATIONAL AND GENERAL OPERATIONS BUDGET

|  | Actual        | Projected     | Percent |
|--|---------------|---------------|---------|
| Revenues   | FY 2021-22    | FY 2022-23    | Change  |
| Tuition & Fees   | \$133,367,665 | \$132,996,627 | -0.3%   |
| State Appropriation  | 80,515,986    | 84,635,284    | 5.1%    |
| All Other Revenue  | 42,096,128    | 12,573,281    | -70.1%  |
| Total Revenues   | \$255,979,779 | \$230,205,192 | -10.1%  |
| Expenditures   |               |               |         |
| Compensation   | 176,264,928   | 176,910,832   | 0.4%    |
| Services/Supplies/Transfers  | 57,994,951    | 56,363,100    | -2.8%   |
| Capital and Debt Principal Payments  | 5,912,262     | 4,252,704     | -28.1%  |
| Total Expenditures and Transfers   | \$240,172,141 | \$237,526,636 | -1.1%   |
| Revenues Less Expenditures and Transfers   | \$15,807,638  | (\$7,321,444) |         |
| Supplemental Resources/Adjustments   |               |               |         |
| Planned Use of Reserves for One-Time Needs/Strategic Initiatives                     | \$0           | \$1,882,616   | n/a     |
| Use of One-Time COVID Funds  |               |               |         |
| (revenue recognition adjustment)   | (\$2,135,000) | n/a           | n/a     |
| Revenues and Use of Supplemental Resources/Adjustments Less Expenditures & Transfers | \$13,672,638  | (\$5,438,828) |         |
| Annualized FTE Enrollment  |               |               |         |
| Undergraduate  | 10,463.63     | 10,469.55     | 0.1%    |
| Graduate   | 1,136.50      | 1,111.98      | -2.2%   |
| Total Annualized FTE Enrollment  | 11,600.13     | 11,581.53     | -0.2%   |

### **Key Assumptions**

| FY 2022-23                          |   |  |  |
|-------------------------------------|---|--|--|
| Tuition and Fees                    | 0% increase   |  |  |
|                                     | Revised enrollment projection (.2% lower than prior year actual and 9.5% lower than original FY 2022-23 projection in Fall 2021 CPP submission) |  |  |
| Appropriation                       | 5.1% increase   |  |  |
| SERS Supplement                     | \$1.8M Multi-year transitional funds for integration  |  |  |
| Personnel Expenditures              | Pay increases as contractually required   |  |  |
|                                     | Benefit increases/decreases incorporated based on negotiated rates  |  |  |
| Salary and Benefit Savings Turnover | 5% of Salary & Benefits (normal turnover projected)   |  |  |
|                                     |   |  |  |
| Operating Expenditures              | Student Aid increased for student aid initiatives funded by one-time CSFRF funding.   |  |  |
|                                     | Operating expenditures – incorporates a \$2M reduction in discretionary spending]   |  |  |

#### Bloomsburg | Lock Haven | Mansfield

PREDECISIONAL

### **Key Variance Highlights**

| FY 2022-23                  |   |  |
|-----------------------------|---|--|
| Tuition                     | Annualized student FTE enrollment decrease  |  |
| All Other Revenue           | Reduction in All Other Revenue because FY 2021-22 Included \$20M in revenue due to the transfer of Mansfield's loan to the Office of the Chancellor |  |
| Student Financial Aid       | Student Aid increased for student aid initiatives funded by one time CSFRF funding.   |  |
| Other Services and Supplies | 5% increase in Utilities (\$275K)<br>Operating expenditures – incorporates a \$2M reduction in discretionary spending                               |  |
| Supplemental Resources      | Includes one-time CSFRF funds from the OOC for Strategic Initiatives  |  |

#### Bloomsburg | Lock Haven | Mansfield

PREDECISIONAL

## **Non-instructional Emeritus**

Bloomsburg

## Ms. Bobbi Jo Andreas

#### **Custodian**, **Facility Services**



### **Ms. Pamela Badolato**

#### Administrative Assistant, College of Education

## **Ms. Irene Johnson**

#### Administrative Assistant, College of Science & Technology



## Mr. Michael Wallace

Custodian, Facility Services

## **Staff Retirement Resolutions**

## Lock Haven

## Ms. Susan Birdsey

### Clerical Assistant, Clinical Mental Health Department



# **Ms. Donna Fahnestock,** Custodial Supervisor, Facilities Department

# **Ms. Tammy Kramer,** Clerical Assistant, Division of Student Success and Campus Life

Ms. Teala Mantle, Stock Clerk, Athletics Department

**Ms. Bobbi White,** Clerical Supervisor, Division of Academic Affairs

## **Other Business**

## **Slate of Officers**

## **Trustee Comments**

## Adjournment

## Thank you!